
HOW TO READ THIS REPORT



RESPONSE RATE

My School's Response Rate

- 48%
- Results not reported for schools with a response rate less than 30%.
- · Response rate estimated by dividing the school's April 2016 enrollment by total number of children parents report having at the school.

SCHOOL RECOMMENDATION

How likely are parents to recommend this school, on a scale of 1 to 10?

My School's Average Score

8.2

SCHOOL COMMUNITY

My School's Score 6	6 STRONG
---------------------	----------

How much do you agree with the following statements about your child's school?



The office staff greets visitors warmly The support staff (custodians, clerks, cafeteria staff, security) seem to care about the students

The school invites me to meetings and special school events

I know what the important issues are in the school

I have opportunities to participate in making decisions that affect the whole school community

%

PARENT-TEACHER PARTNERSHIP

My School's Score	44	NEUTRAL

NOT AT ALL

How much do you agree with the following statements about your child's





A LITTLE

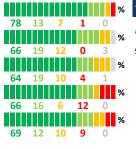
teacher(s) My child will be more successful as an adult because

MOSTLY

of this teacher(s) The teacher(s) let me know what they are working

The teacher(s) contacts me personally to discuss my child (strengths, weaknesses, etc.)

The teacher(s) provides suggestions for how to support my child in school



NO RESPONSE

MEASURE SCORES

• Scores are calculated by aggregating the response items in that measure, giving more weight to those reponse items that are harder to agree with.

• Because schools are compared to other schools in the district, performance may be labeled "weak" despite having a majority of positive responses to individual items.

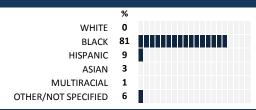
SCORE SCALE

80-100 VERY STRONG STRONG

NEUTRAL 20-39 WEAK

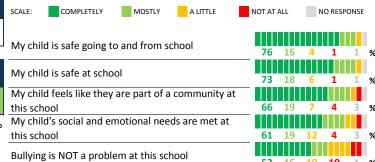
0-19 VERY WEAK

SURVEYED PARENT RACE



SCHOOL SAFETY

How much do you agree with the following statements about your child's school?



QUALITY OF FACILITIES

My School's Score	80	VERY STRONG
-------------------	----	-------------

How would you rate the quality of the following facilities at your school?



ADDITIONAL ITEMS

How much do you agree with the following statements?						
SCALE: COMPLETELY MOSTLY A LITTLE	NOT AT ALL NO RESPONSE					
The school's policies and programs reflect the						
diversity of the families in the community	49 33 12 2 5 %					
Students and parents are treated fairly regardless						
of social or cultural background	63 28 6 0 3 %					
There are many different ways I can be involved						
with the school	58 28 10 2 2 %					



School ID - 609812